Flo 50 Benchtop **1200L** Wall 1 Drawer

CABINET SPECIFICATION











Product Features

| Product Code | Benchtop Vanity / 9818BT Benchtop Vanity + Concealed Drawer / 9819BT |
|----------------------|---|
| Product Description | Flo - Wall - 1200L |
| Cabinet Material* | Durashell* |
| Drawer Configuration | 1 Drawer |

Notes: Drawings depict cabinet only and display all concealed drawers. Plumbing positioning still applies if your cabinet code is listed in this document and your concealed drawer configuration differs from image shown. Vanity includes Onda Storage system Type A or Type B, refer charts.

*Both the cabinet front and sides are made of Durashell®, except for Baroque Woodgrain and Classic White Satin, which feature Durashell® fronts and matching Melamine sides (with Aqua Edge®).

Cabinet Finishes Available



Flo F2 Finish 1. Classic White Satin,

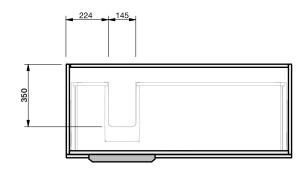
Flo F3 Finish 2. Black Satin, 3. Lana Grey Satin, 4. Slate Matte, 5. Pistachio Matte, 6. Villa Blue Matte, 7. Baroque Woodgrain

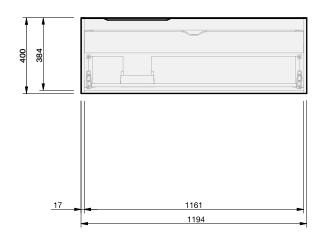
White Satin, Soul F

Handle Colours Available



Soul Handle
1. Matte Black, 2. Brushed Brass, 3. Brushed Nickel, 4. Gunmetal, 5. Chrome, 6. Matte White, 7. Brushed Copper.







 $\label{lem:mortant_note:} \textbf{IMPORTANT NOTE:} \ Throughout \ this \ guide, \ dimensions \ may \ vary \ by \pm 2mm. \ Please \ read \ the installation \ manual for \ detailed information \ on installing \ the \ product. \ St. \ Michel \ pursues \ a \ policy \ of \ continuing \ improvement \ in \ design \ and \ manufacturing \ of its \ products. \ The \ right \ is \ therefore \ reserved \ to \ vary \ specifications \ without \ notice.$



phone (09) 837 4276 email info@stmichel.co.nz stmichel.co.nz

July, 2024

Flo 50 Benchtop


TOP SPECIFICATION

| Copinet Cherry |
|---|
| P e Je |
| Cabinet $\overline{\mathbf{o}} \ \overline{\mathbf{a}} \ \overline{\mathbf{x}}$ |
| Flo 50 Benchtop 20.5 17.5 |

| - |
|---|
| - |
| - |
| - |
| - |
| |

- The top must be sealed to the vanity unit with an acetic cured silicone sealant. Epoxy type sealants must not be used
- Tops can be drilled on site with a standard hole saw

Benchtop Finishes Available



















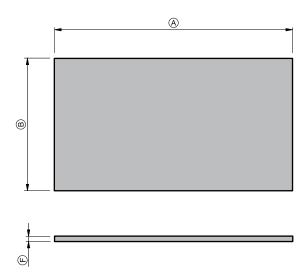




HPL Woodgrain (BT1) HPL Soft-Matte (BT2) HPL Smooth (BT2) 1. Baroque, 2. Hamptons Elm, 3. Sovereign Oak, 4. Premium Oak - all with Aqua Edge®

5. Black Soft-Matte, 6. Devious Soft-Matte, 7. Foxy Soft-Matte, 8. Minx Soft-Matte, 9. Wicked Soft-Matte - all with Aqua Edge® 10. White Concrete Smooth - with Aqua Edge®

Cherry Pie® Solid Surface (BT3) 11. Bright White, 12. Sugar Cream, 13. Carrara, 14. Calacatta 15. Alabaster, 16. Grey Travertine.



st.michel