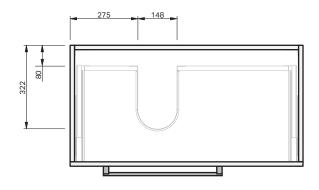
## Riva Classic 46 Console 900L Wall 1 Drawer

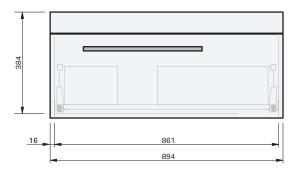
**CABINET SPECIFICATION** 

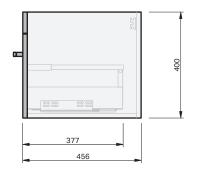


Product Features	AQUAEDGE® 30 YEARS SOFT CLOSE
Product Code	Ceramic Console / 1048
Product Description	Riva Classic 46 - 900L - Wall
Drawer Configuration	1 Drawer
Notes	Drawings depict cabinet only.

(NZ) sssh









phone (09) 837 4276 email info@stmichel.co.nz stmichel.co.nz

**IMPORTANT NOTE:** Throughout this guide, dimensions may vary by  $\pm 2mm$ . Please read the installation manual for detailed information on installing the product. St. Michel pursues a policy of continuing improvement in design and manufacturing of its products. The right is therefore reserved to vary specifications without notice.