Haven 46 Console **900** Wall 2 Drawer

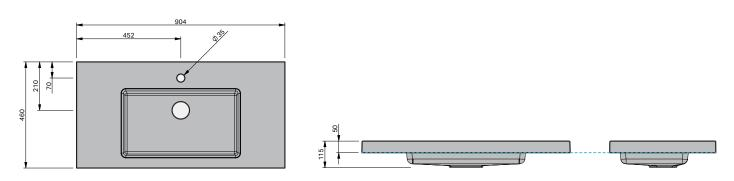
CABINET SPECIFICATION

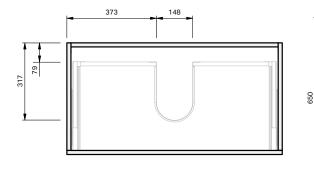




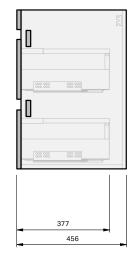
τοιτῦ

INDICATES FURNITURE TOP SURFACE ------









 IMPORTANT NOTE: Throughout this guide, dimensions may vary by ± 2mm. Please read the installation manual for detailed information on installing the product. St. Michel pursues a policy of continuing improvement in design and manufacturing of its products. The right is therefore reserved to vary specifications without notice.
 phone (09)

phone (09) 837 4276 email info@stmichel.co.nz stmichel.co.nz